



PTC200

PTC700

# Temperature calibrators PTC200 & PTC700

Premium TC dry block PTC200: -55-200°C (-67-392°F) PTC700, RT: 700°C (1290°F)

#### Premium TCs

The calibrators of the Premium TC series are characterised by their unparalleled performance and outstanding ease of opereation. By means of the intuitive menu structure, all necessary inputs can be made quickly and easily. The large touch screen has plenty of room to display the reference, target and devices under test temperatures. At the end of a calibration process, the Premium TC provides the complete calibration certificate. The continuously growing bandwidth of supported temperature ranges supports an increasing number of temperature sensors on the market. They can be calibrated with a resolution of up to 0.001 °C / K and thus meet the highest requirements, e.g. of the food and pharmaceuticals industry.

#### PTC200 & PTC700 highlights

- Some of the best measurement uncertainties on the market
- Patented control technology Fastest stabilisation times on the market – Time savings of up to 50 %
- -55-200°C (-67-392°F) is the widest temperature range with cooling and heating on the market  $\rightarrow$  PTC200
- · World's fastest dry-block temperature calibrator
- Unique hybrid technology: combination of highperformance resistance heating with Peltier elements specially optimized for the cooling process for fastest cooling and heat-up times
- Patented touch screen function for simple and convenient operation
- Accessories: device under test management with barcode scanner





#### **Druck temperature calibrators**

Druck temperature calibrators are used for the verification of the functionality and calibration of temperature measuring devices and temperature sensors with a special focus on long-term reliability and utmost accuracy in combination with easy operation.

Every Druck temperature calibrator is meticulously tested for accuracy and stability. This is attested by our standard calibration certificate, which we issue with every temperature calibrator, or by means of an optional ISO 17025 calibration certificate. This is to guarantee that you receive a perfect product which can be traced back to national and international temperature measurement standards.

### Automatic calibration with camera

In calibration processes for devices under test with their own temperature display, the display of the DUT must be read for each calibration point. The read value is transferred by the user to the calibrator or the calibration certificate, and the subsequent calibration point is only approached after a manual acknowledgement. For this purpose, the user must return to the calibrator at each calibration point. In some cases, this can lead to long delays if the user carries out other tasks in between. With our automatic calibration with a camera, these timeintensive intermediate steps are no longer needed:

- The patented camera system automatically creates a recording of the DUT display at each calibration point. The subsequent calibration point is approached directly afterwards
- → No user interaction is required during the calibration process, as it is implemented automatically
- ightarrow All test points are approached without waiting times
- Upon completion of the entire calibration process, the user transmits the data of the created display records to the calibrator or calibration certificate
- $\rightarrow$  During the entire calibration process, the user is free to carry out other tasks
- The visual records of the device under test display at each calibration point are saved and attached to the calibration certificate as verification

#### Features

#### **Druck OS with touch screen**

- Simple operation of the temperature calibrator via the integrated 7" touch screen
  - $\rightarrow$  Intuitive operation of the calibration functions
  - → Management of calibration data directly on the calibrator
- Clear display
  - → All important information at a glance
- Completely paperless calibration
- $\rightarrow$  Value calculation and transmission errors are excluded
- Glass surface made of multi-panel safety glass
  - → Extremely robust against damage
  - → Easy cleaning of the surface

Druck

RTDA

TCA

TC R

RTD B

ightarrow Suitable for use in the food industry

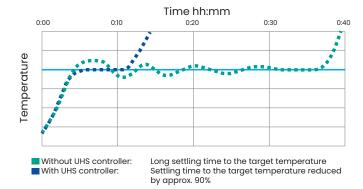
*=	рт100ктт*
2 test points	26.886°C
dryblock int. ref.	() ()
Star 2 DUT	USER
data acquisition	12:21:40 24.07.2017
next	→ start

# Temperature control with ultra high speed (UHS) controller

- Temperature regulator with model-based state control
- Special regulation algorithm based on knowledge and experience from space travel
- Unique temperature stability of < 0.001 °C / K
- Anticipatory activation of the heating and cooling elements
  - → The settling time to the target temperature is reduced by approx. 90% at each calibration point
  - $\rightarrow$  Time savings of up to 50% with each calibration process

#### Unique hybrid technology

- The best of two worlds: with our unique hybrid technolofy, we combine the benefits of a powerful resistance heating with special Peltier elements that have been optimized for the cooling process
- All heating and cooling processes of the temperature calibrator are significantly accellerated
- $\rightarrow$  Time and cost savings with every calibration
- → Reduced downtime



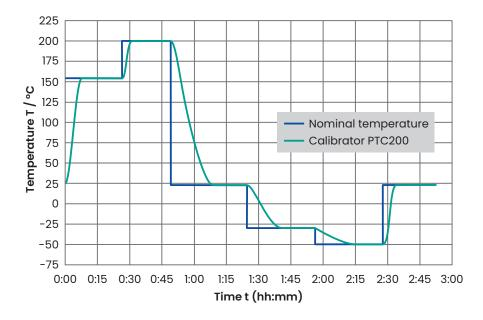


### Technical data

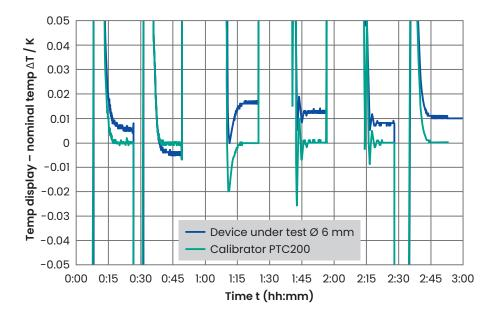
РТС200					
Temperature range	-55200 °C at ambie	nt temperature 20 °C	-31329 °F at ambier	nt temperature 68 °F	
Dimension for the calibration insert	Ø 28 x 150 mm (calibration insert easily exchangeable)				
Dry block	External reference temperature sensor Int		Internal reference te	nternal reference temperature sensor	
Display accuracy	±0.27 °C	±0.486 °F	±0.34 °C	±0.612 °F	
Temperature stability	±0.003 °C	±0.0054 °F	±0.020 °C	±0.036 °F	
Temperature distribution → Axial → Radial	±0.250 °C ±0.070 °C		±0.450 °F ±0.126 °F		
Influence of load	±0.070 °C	±0.126 °F	±0.220 °C	±0.396 °F	
Stabilization time (with external reference temperature sensor) → to ±0.05 °C → to ±0.09 °F → to ±0.005 °C → to ±0.009 °F	From 1 min. From 5 min.				
Heating time → 20 °C - 200 °C → 68 - 392 °F → -55 °C - 200 °C → -67 - 392 °F	9 min. 12 min.				
Cooling time → 20 °C55 °C → 6867 °F → 200 °C - 20 °C → 329 - 68 °F	35 min. 18 min.				
Resolution of the temperature display	0.1 / 0.01 / 0.001 °C (selectable)		0.1/0.01/0.001 °F (selectable)		
Hysteresis	±0.010 °C ±0.018 °F				
Temperature units	°C / °F / K (selectable)				
Reference temperature sensor	Internal / external (se	electable)			
Interfaces	Ethernet, 3 x USB				
Connectivity	OPC UA, serial comm	unication, HITP. Detai	ls and further possibil	ities on request.	
Dimensions → Width → Height → Depth	210 mm 380 mm + 50 mm (handle) 300 mm				
Weight	15kg Approx.				
Power supply	100240 VAC, 50/60	Hz			
Power consumption	Approx. 555 W				
Adjustable temperature range	-60 - 200 °C / -76 - 392 °F				
Display	Brilliant color touchscreen (7 inches), multi panel safety glass				
Approvals					
	CE	REACH			

# Temperature steps PTC200 with external reference temperature sensor

## Step test with commercially established limit temperatures and 15 minutes additional holding time after stabilization



#### Detailed image from step test: fast settling to ±0.005 °C



#### **Technical data**

The PTC700 can be operated up to 700 °C (1292 °F). For physical reasons, it achieves the best accuracy at temperatures up to 660 °C (1220 °F). For temperatures between 660 °C (1220 °F) and 700 °C (1292 °F) we recommend the use of a separate reference thermometer.

РТС700			
Temperature range	Room temperature700 °C	Room temperature1292 °F	
Dimension for the calibration insert	Ø 29 x 150 mm (calibration insert easily exchangeable)		
<b>Dry block air shield insert</b> All values determined at 660 °C (1220 °F)	External reference temperature sensor		
Display accuracy	±0.27 °C	±0.486 °F	
Temperature stability	±0.015 °C	±0.027 °F	
Temperature distribution → Axial → Radial	±0.400 °C ±0.020 °C	±0.72 °F ±0.036 °F	
Influence of load	±0.020 °C	±0.036 °F	
<b>Dry block</b> All values determined at 660 °C (1220 °F)	Internal reference temperature sensor		
Display accuracy	±0.43 °C	±0.774 °F	
Temperature stability	±0.100 °C	±0.18 °F	
Temperature distribution → Axial → Radial	±0.400 °C ±0.040 °C	±0.72 °F ±0.072 °F	
Influence of load	±0.180 °C	±0.324 °F	
General data			
Stabilization time   (with external reference   temperature sensor)   → to ±0.05 °C → to ±0.09 °F   → to ±0.005 °C → to ±0.009 °F	From 1 min. From 5 min.		
Heating time → 20 °C - 690 °C $\rightarrow$ 68 - 1274 °F	19 min.		
<b>Cooling time</b> → 700 °C - 30 °C → 1292 - 86 °F	85 min.		
Resolution of the temperature display	0.1 / 0.01 / 0.001 °C (selectable)	0.1 / 0.01 / 0.001 °F (selectable)	
Hysteresis	±0.015 °C	±0.037 °F	
Temperature units	°C / °F / K (selectable)		
Reference temperature sensor	Internal / external (selectable)		
Interfaces	Ethernet, 3 x USB		
Connectivity	OPC UA, serial communication, HTTP. Detai	Is and further possibilities on request.	
Dimensions → Width → Height → Depth	210 mm 330 mm + 50 mm (handle) 300 mm		
Weight	10.0 kg		
Power supply	110115 V 60 Hz / 230 V 50 Hz Protective conductor (PE) needed		
Power consumption	Approx. 1000 W		
Adjustable temperature range	0700 °C 321292 °F		
Display	Brilliant color touchscreen (7 inches), multi panel safety glass		
Approvals			

### Ordering information (PTC200)

- 1. Select the model (includes traceable calibration)
- 2. Select 17025 accredited calibration if required
- 3. Select any accessories required (each model comes with kit for start up)

	Description		DRUCK PN
	Insert	lx Ø3.5, lx Ø6.5, lx Ø13.5 mm	IOPTC-DB-1
		External reference sensor (-55255 °C) straight version	IOPTC-EXSEN-1
	Power lead	World plug and lead set	ISPTC-20
	Description		
	Factory traceable calibration (included)		
	ISO 17025 accredited calibration		
	Description		DRUCK PN
	1x Ø3.5, 1x Ø6.5, 1x Ø13.5 mm		IOPTC-DB-1
	lx Ø6.5 mm (brass)		IOPTC-DB-2
	2x Ø3.5 (brass)		IOPTC-DB-3
Inserts	lx Ø3.5, lx Ø4.5 mm (brass)		IOPTC-DB-4
	1x Ø3.5, 1x Ø6.5 mm (brass)		IOPTC-DB-5
	1x Ø3.5, 1x Ø8.5 mm (brass)		IOPTC-DB-6
	1x Ø3.5, 1x Ø6.5, 1x Ø8.5, 1x Ø10.5 mm (brass)		IOPTC-DB-7
	Without Bore Holes (brass)		IOPTC-DB-21
Reference	External Reference sensor (-55255 °C) straight version		IOPTC-EXSEN-1
	Camera holder for USB camera		IOPTC-CAM-1
Connection	Camera		IOPTC-CAM-2
	Barcode scanner		IOPTC-BAR-1
	Transport case with trolley		ISPTC-22

### Ordering information (PTC700)

- 1. Select the model (includes traceable calibration)
- 2. Select 17025 accredited calibration if required
- 3. Select any accessories required (each model comes with kit for start up)

	Description	Description				
	Insert	1xØ3.5, 1xØ4.8, 1xØ6.5, 1xØ13.5	IOPTC-DB-20			
		External reference sensor (RT660 °C) straight version	IOPTC-EXSEN-2			
	Power lead	World plug and lead set	ISPTC-20			
	Description	Description				
	Factory traceable of	Factory traceable calibration (included)				
	ISO17025 accredite	ISO17025 accredited calibration				
	Description		DRUCK PN			
	1xØ4.5 (alu-bronze	1xØ4.5 (alu-bronze)				
	1xØ6.5 (alu-bronze	1xØ6.5 (alu-bronze)				
	1xØ8.5 (alu-bronze	1xØ8.5 (alu-bronze)				
	Dry block (alu-broi	Dry block (alu-bronze)				
	1xØ4.8, 1xØ4.5 (alu-	1xØ4.8, 1xØ4.5 (alu-bronze air shield)				
	1xØ4.8, 1xØ6.5 (alu-	1xØ4.8, 1xØ6.5 (alu-bronze air shield)				
Inserts	1xØ4.8, 1xØ8.5 (alu-	1xØ4.8, 1xØ8.5 (alu-bronze air shield)				
	1xØ4.8, 1xØ3.5, 1xØ6	1xØ4.8, 1xØ3.5, 1xØ6.5, 1xØ8.5, 1xØ10.5 (alu-bronze air shield)				
	1xØ3.5, 1xØ4.8, 1xØ6	1xØ3.5, 1xØ4.8, 1xØ6.5, 1xØ13.5				
	Without bore holes	Without bore holes Ø29 x 150mm (alu-bronze)				
	Without bore holes	Without bore holes Ø29 x 150mm (alu-bronze)				
	Without bore holes Ø29 x 150mm (alu-bronze) (special plus)		IOPTC-DB-27			
Reference	External reference	External reference sensor (RT660 °C) straight version				
	Camera holder for	Camera holder for USB camera				
Connection	Camera		IOPTC-CAM-2			
	Barcode scanner	Barcode scanner				
	Transport case wit	h trolley	ISPTC-22			



Copyright 2022 Baker Hughes Company. All rights reserved.





druck.com